

Temperature Cycling Chambers Global-N Series



ESPEC NORTH AMERICA, INC.

Faster test chambers ...

The Global-N series chambers from ESPEC provide the temperature cycling and humidity performance you need to validate quality and reliability for increasingly sophisticated electronics and other products.



The 800-liter (28 cu. ft.) model fits in a space 1.3m by 2.2m (51 by 85 inches), except -15NW models.



The 380-liter (12 cu. ft.) model's width is just 0.9 meters (35 inches), fitting thru a standard doorway.

World-standard performance and features on a minimal footprint

The Global-N chambers have temperature change rates from 5 to 20°C per minute. In addition, controlled humidity from 10 to 95% is an available feature. There are two sizes, with interior volumes of 380 and 800 liters (12 and 28 cubic feet). They are compact, requiring the least amount of floor space for this level of performance.

These chambers feature the classic ESPEC look of stainless steel with a modern style. The control console is on the door, making the footprint of the unit even more compact. A simple, but secure, door latch is easier than ever to use.

International applications

Global-N chambers meet Mil-Std, JEDEC, IEC, and other international test performance standards. The units can be installed around the world for consistent testing at different facilities, supported by your local ESPEC service group.

Designed for serviceability and safety

For safety and worldwide compliance, Global-N series are UL 508A certified or CE-marked.

The refrigeration service panels are hinged for fast access. Analog refrigeration gauges help you monitor system performance and pinpoint service needs.

All models feature three levels of overheat protection, plus two levels of overcool protection. The fully-integrated system controller provides alarm messages with specific troubleshooting help to quickly resume testing.

Standard features:

- · Stainless steel exterior and interior
- · Foam-insulated door for rigidity and long life
- High performance refrigeration utilizing reliable Scroll compressors (except -15NW models)
- · Hinged service panels for easy access
- Unique non-metalic thermal breaks around the doorframe and cable ports
- Specimen power relay for interlocking test samples or external devices to chamber power for safety
- One 100mm (4") cable port, one shelf & casters included



Innovative high-speed airflow suited for fast temperature cycling applications.



Advanced refrigeration design is especially compact for high performance test chambers.

Temperature cycling up to 20 degrees per minute

Global-N series has twenty different models to allow you to choose the size and performance best suited for your test applications. Temperature cycling rates from 5 to 20°C/min. are possible. Two different ultimate low temperatures are available: -40°C or -70°C.

Models EGNL & EGNX also control humidity, for expanded testing options beyond temperature cycling.

Global-N chambers are capable of meeting the performance requirements of JEDEC, IEC, Mil-Std, and other international environmental test performance standards.

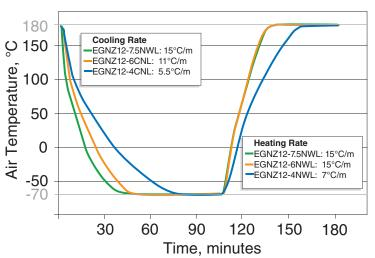
Get a performance evaluation to help select your model

For better assurance of performance for your temperature cycling application, ESPEC can provide a guaranteed performance calculation based on your submitted requirements.

Please use these questions (at right) as a guide to define your test plan. You can then give this information to your local sales representative, or submit at www.espec.com, for review by an ESPEC engineer. A recommended model with appropriate refrigeration size will be returned.

Air-cooled models available

High performance test chambers usually mean water cooling utilities are required. Global-N models with 4 or 6-hp refrigeration are available with integrated air-cooling. The condenser is mounted on top with low speed fans for minimal noise impact.



Different Global-N models can heat and cool at different rates. Shown above are change rates for EGNZ12 models, following IEC 60068 3-5 standard, with the sensor in the supply air.

Questions for performance evaluation request:

1. Chamber type
Desired size: 12 or 28 cu. ft.?
Local power: 50Hz or 60Hz?
Humidity control: Yes or no?
2. Your Sample
Sample description and type of material(s)
Total mass per test, including any racks or cabling
Heat output of samples, in watts, if powered during test
3. Your Test Plan
Test method, if a published standard (e.g. JEDEC JESD22-A1
Start tomporature for evoling

Start temperature for cycling

End temperature for cycling

Ramp rate or time allowed between start and end temperatures

Ramp rate measured in the air or on the product



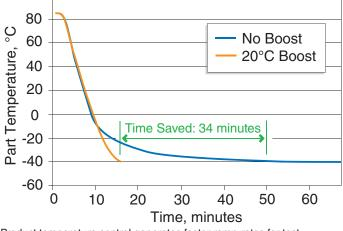
Air-cooled condenser on top of the chamber saves utility and installation cost. Adds 350mm (14") to the exterior height.

104C)

Advanced Control



The door-mounted console includes the P-300 programmer, USB port, product temperature protector, and chamber light (option).



Product temperature control generates faster ramp-rates for test samples, as well as significant time savings for soak periods.

Enhanced performance and USB access with P-300 touch-screen controller

The exclusive ESPEC P-300 programmer/controller brings energy savings, user-friendly operation, and expanded data access to the Global-N chambers. Tabs on the updated user interface allow faster access to any screen. Standard USB and optional Ethernet interfaces make programming and data acquisition much simpler. In addition, improved algorithms make operation more energy efficient, as well as faster and smoother.

- Store up to forty programs, as well as three constant-mode configurations.
- Multilingual display in English, Japanese, Chinese, or Korean.
- Alarm history and diagnostics, plus a 'back trace' feature for troubleshooting.

Sophisticated future-looking algorithms make temperature ramping faster and smoother. They also improve energy efficiency and make tests more repeatable.

NEW: Standard USB port for upload/download of programs and test data. Test programs can be edited and stored on a PC using included software, then uploaded via USB. Operation data can be downloaded for review, graphing, or exporting to Excel.

Optional product temperature control

- Monitors product temperature
- Enables faster product change rates
- Shortens testing time

During normal cycling tests, product temperature can lag behind air temperatures by up to 20 degrees. The optional product temperature control is a valuable feature for high performance testing in Global-N chambers. This feature drives faster change rates by directly monitoring product temperature and automatically boosting air-temperature setpoints until the sample approaches the desired temperature.

As shown in the example at left, achieving -40°C product temperature with a 20°C boost (air overshooting temporarily to -60°C) took just 16 minutes, compared for nearly 50 minutes with the chamber air set at -40°C.

RANGE -70 TO 180°C Temp-only

		·		
	EGNZ12-4NWL EGNZ12-4NAL	EGNZ12-6NWL EGNZ12-6NAL	EGNZ12-7.5NWL	
Temperature Range		-70 to 180°C (-94 to 354°F)		
Cooling Capacity	2 kW at -50°C	3 kW at -50°C	3.3 kW at -50°C	
Refrigeration System	Cascade 4 hp Scroll	Cascade 6 hp Scroll	Cascade 7.5 hp Scroll	
Heating System	5 kW	8 kW	8 kW	
Measured Airflow	850	cubic meters per hour (500 C	CFM)	
Performan	ce Example (-70°C to 180	0°C, per IEC 60068 3-5, a	t supply air)	
Heating Rate	7°C/m average	15°C/m average	15°C/m average	
Cooling Rate	6°C/m average	11°C/m average	15°C/m average	
	Site Requ	uirements		
Power Supply	380-415V 3	380-415V 3Ø 50Hz (460V 3Ø 60Hz also available)		
Cooling Water Maximum with 30°C Inlet	34 LPM (9 GPM) (NWL suffix models)	53 LPM (14 GPM) (NWL suffix models)	72 LPM (19 GPM)	
Heat to Room	40,000 BTU/hr (NAL suffix models)	60,000 BTU/hr (NAL suffix models)	—	

DIMENSIONS - 12 cu. ft. models

Workspace Volume	380 L (12 cu. ft.)	
Workspace (WxDxH)	600 x 74	3 x 850 mm (23.6" x 29.25" x 33.5")
Exterior (WxDxH)	NWL suffix models	889 x 2103 x 1768 mm (35" x 83" x 70")
	NAL suffix models	889 x 2103 x 2129 mm (35" x 83" x 84")



12 cu. ft. model (page 6 & 7)

SPECIFICATION NOTES:

- Please submit a performance evaluation request (see page 4) to ensure selection of the correct model for your test requirement.
- Cooling water requirements listed are maximum. Actual water demand varies with cooling demand and water temperature. Detailed cooling water demand charts are available.
- Site requirements also include a drain for condensate water from the chamber, and ample spacing for service and proper ventilation.
- These specifications are for reference only. Detailed and current specifications can be obtained from your sales representative or at espec.com.

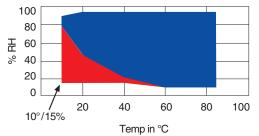
RANGE -70 TO 180°C Temp/Humidity

	EGNX12-4NWL EGNX12-4NAL	EGNX12-6NWL EGNX12-6NAL	EGNX12-7.5NWL	
Temperature Range		-70 to 180°C (-94 to 354°F)		
Cooling Capacity	2 kW at -50°C	3 kW at -50°C	3.3 kW at -50°C	
Refrigeration System	Cascade 4 hp Scroll	Cascade 6 hp Scroll	Cascade 7.5 hp Scroll	
Heating System	5 kW	8 kW	8 kW	
Humidity Range	10 to 95% RH per chart below			
Measured Airflow	850	cubic meters per hour (500 C	CFM)	
Performan	ce Example (-70°C to 180)°C, per IEC 60068 3-5, a	t supply air)	
Heating Rate	7°C/m average	15°C/m average	15°C/m average	
Cooling Rate	6°C/m average	11°C/m average	15°C/m average	
	Site Requ	irements		
Power Supply	380-415V 3Ø 50Hz (460V 3Ø 60Hz also available)			
Humidity Water	De-ioni:	De-ionized water, 0.2 to 10 µS/cm resistivity		
Cooling Water Maximum with 30°C Inlet	34 LPM (9 GPM) (NWL suffix models)	53 LPM (14 GPM) (NWL suffix models)	72 LPM (19 GPM)	
Heat to Room	40,000 BTU/hr (NAL suffix models)	60,000 BTU/hr (NAL suffix models)	—	

RANGE -40 TO 180°C Temp/Humidity & Temp-only

	EGNL12-4NWL EGNL12-4NAL	EGNL12-6NWL EGNL12-6NAL	EGNU12-4NWL EGNU12-4NAL	EGNU12-6NWL EGNU12-6NAL
Temperature Range		-40 to 180°C	(-40 to 354°F)	
Cooling Capacity	2.8 kW at -20°C	3.6 kW at -20°C	2.8 kW at -20°C	3.6 kW at -20°C
Refrigeration System	Single-stage 4 hp Scroll	Single-stage 6 hp Scroll	Single-stage 4 hp Scroll	Single-stage 6 hp Scroll
Heating System	5 kW	8 kW	5 kW	8 kW
Humidity Range	10 to 95% RH j	per chart below	-	-
Measured Airflow		850 cubic meters p	er hour (500 CFM)	
	Performance Example	(-40°C to 180°C, per IEC	60068 3-5, at supply air)	
Heating Rate	8°C/m average	15°C/m average	8°C/m average	15°C/m average
Cooling Rate	8°C/m average	12°C/m average	8°C/m average	12°C/m average
		Site Requirements		
Power Supply		380-415V 3Ø 50Hz (460)	/ 3Ø 60Hz also available)	
Humidity Water	De-ionized water, 0.2 to 10 µS/cm resistivity —		-	
Cooling Water Maximum with 30°C Inlet	35 LPM (9 GPM) (NWL suffix models)	55 LPM (14 GPM)	35 LPM (9 GPM) (NWL suffix models)	55 LPM (14 GPM) (NWL suffix models)
Heat to Room	52,000 BTU/hr (NAL suffix models)	—	52,000 BTU/hr (NAL suffix models)	75,000 BTU/hr (NAL suffix models)

Humidity Control Range



For EGNL & EGNX models:

Blue = Standard humidity range Red = Optional low-humidity range

Guaranteed humidity control range without live load. Fluctuation is within $\pm 3\%$, per IEC 60068 3-6.

RANGE -70 TO 180°C Temp-only

	EGNZ28-4NWL EGNZ28-4NAL	EGNZ28-6NWL EGNZ28-6NAL	EGNZ28-12NWL	EGNZ28-15NW
Temperature Range		-70 to 180°C	(-94 to 354°F)	
Cooling Capacity	2 kW at -50°C	3 kW at -50°C	4.2 kW at -50°C	7.8 kW at -50°C
Refrigeration System	Cascade 4 hp Scroll	Cascade 6 hp Scroll	Cascade 12 hp Scroll	Cascade 15 hp Discus
Heating System	10 kW	10 kW	15 kW	20 kW
Measured Airflow		1,350 cubic meters	per hour (800 CFM)	
	Performance Example	(-70°C to 180°C, per IEC	60068 3-5, at supply air)	
Heating Rate	10°C/m average	10°C/m average	15°C/m average	20°C/m average
Cooling Rate	2.75°C/m average	5.5°C/m average	12.5°C/m average	20°C/m average
		Site Requirements		
Power Supply		380-415V 3Ø 50Hz (460\	/ 3Ø 60Hz also available)	
Cooling Water Maximum with 30°C Inlet	34 LPM (9 GPM) (NWL suffix models)	53 LPM (14 GPM) (NWL suffix models)	102 LPM (27 GPM)	121 LPM (32 GPM)
Heat to Room	40,000 BTU/hr (NAL suffix models)	60,000 BTU/hr (NAL suffix models)	—	—

RANGE -40 TO 180°C Temp-only

MANGE -40 10 100				
	EGNU28-4NWL EGNU28-4NAL	EGNU28-6NWL EGNU28-6NAL	EGNU28-7.5NWL	EGNU28-12NWL
Temperature Range		-40 to 180°C	(-40 to 354°F)	
Cooling Capacity	2.8 kW at -20°C	3.6 kW at -20°C	4.3 kW at -20°C	8.8 kW at -20°C
Refrigeration System	Single-stage 4 hp Scroll	Single-stage 6 hp Scroll	Single-stage 7.5 hp Scroll	Single-stage 12 hp Scroll
Heating System	10 kW	10 kW	15 kW	15 kW
Measured Airflow		1,350 cubic meters	per hour (800 CFM)	
	Performance Example	(-40°C to 180°C, per IEC	60068 3-5, at supply air)	
Heating Rate	10°C/m average	10°C/m average	20°C/m average	20°C/m average
Cooling Rate	4°C/m average	8°C/m average	12°C/m average	15°C/m average
		Site Requirements		
Power Supply		380-415V 3Ø 50Hz (460\	/ 3Ø 60Hz also available)	
Cooling Water Maximum with 30°C Inlet	35 LPM (9 GPM) (NWL suffix models)	55 LPM (14 GPM) (NWL suffix models)	79 LPM (19 GPM)	106 LPM (27 GPM)
Heat to Room	52,000 BTU/hr (NAL suffix models)	75,000 BTU/hr (NAL suffix models)	—	—

DIMENSIONS - 28 cu. ft. models

	Workspace Volume	800 L (28 cu. ft.)		
	Workspace (WxDxH)	1000 x 800 x 1000 mm (39.4" x 31.5" x 39.4")		
	Exterior (WxDxH)	NWL suffix models	1290 x 2159 x 1920 mm (51" x 85" x 76")	
		NAL suffix models	1290 x 2159 x 2280 mm (51" x 85" x 90")	
		NW suffix models	1290 x 3074 x 2014 mm (51" x 121" x 79.5")	



28 cu. ft. model (page 8 & 9)

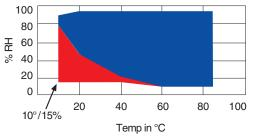
RANGE -70 TO 180°C Temp/Humidity

	EGNX28-4NWL EGNX28-4NAL	EGNX28-6NWL EGNX28-6NAL	EGNX28-12NWL	EGNX28-15NW
Temperature Range		-70 to 180°C (-94 to 354°F)		
Cooling Capacity	2 kW at -50°C	3 kW at -50°C	4.2 kW at -50°C	7.8 kW at -50°C
Refrigeration System	Cascade 4 hp Scroll	Cascade 6 hp Scroll	Cascade 12 hp Scroll	Cascade 15 hp Discus
Heating System	10 kW	10 kW	15 kW	20 kW
Humidity Range		10 to 95% RH p	per chart below	
Measured Airflow	1,350	cubic meters per hour (800	CFM)	
	Performance Example	(-70°C to 180°C, per IEC	60068 3-5, at supply air)	
Heating Rate	10°C/m average	10°C/m average	15°C/m average	20°C/m average
Cooling Rate	2.75°C/m average	5.5°C/m average	12.5°C/m average	20°C/m average
		Site Requirements		
Power Supply		380-415V 3Ø 50Hz (460\	/ 3Ø 60Hz also available)	
Humidity Water	De-ionized water, 0.2 to 10 µS/cm resistivity			
Cooling Water Maximum with 30°C Inlet	34 LPM (9 GPM) (NWL suffix models)	53 LPM (14 GPM) (NWL suffix models)	102 LPM (27 GPM)	121 LPM (32 GPM)
Heat to Room	40,000 BTU/hr (NAL suffix models)	60,000 BTU/hr (NAL suffix models)	—	—

RANGE -40 TO 180°C Temp/Humidity

		y		
	EGNL28-4NWL EGNL28-4NAL	EGNL28-6NWL EGNL28-6NAL	EGNL28-7.5NWL	EGNL28-12NWL
Temperature Range		-40 to 180°C	(-40 to 354°F)	
Cooling Capacity	2.8 kW at -20°C	3.6 kW at -20°C	4.3 kW at -20°C	8.8 kW at -20°C
Refrigeration System	Single-stage 4 hp Scroll	Single-stage 6 hp Scroll	Single-stage 7.5 hp Scroll	Single-stage 12 hp Scroll
Heating System	10 kW	10 kW	15 kW	15 kW
Humidity Range		10 to 95% RH per chart below		
Measured Airflow		1,350 cubic meters	per hour (800 CFM)	
	Performance Example	(-40°C to 180°C, per IEC	60068 3-5, at supply air)	
Heating Rate	10°C/m average	10°C/m average	20°C/m average	20°C/m average
Cooling Rate	4°C/m average	8°C/m average	12°C/m average	15°C/m average
		Site Requirements		
Power Supply		380-415V 3Ø 50Hz (460)	/ 3Ø 60Hz also available)	
Humidity Water		De-ionized water, 0.2	to 10 μS/cm resistivity	
Cooling Water Maximum with 30°C Inlet	35 LPM (9 GPM) (NWL suffix models)	55 LPM (14 GPM) (NWL suffix models)	79 LPM (19 GPM)	106 LPM (27 GPM)
Heat to Room	52,000 BTU/hr (NAL suffix models)	75,000 BTU/hr (NAL suffix models)	_	—

Humidity Control Range



For EGNL & EGNX models:

Blue = Standard humidity range Red = Optional low-humidity range

Guaranteed humidity control range without live load. Fluctuation is within $\pm 3\%$, per IEC 60068 3-6.

OPTIONS

Cabinet Options

- Additional adjustable shelves, capacity 45 kg. (100 lbs.)
- Additional cable ports with cover and flexible port plug



50, 100, or 150 mm (2", 4", or 6") diameters available

 Viewing window with LED lighting 12 cu. ft.: 175 x 260mm (7" x 10.5") 28 cu. ft.: 290 x 380mm (11.5" x 15")

· Inner glass door



Includes hand ports to manipulate samples (12 cu. ft. size shown)

Operational Options

- Attached air-cooled condenser for applications where water-cooling isn't practical. (see page 5)
- Liquid nitrogen (LN₂) cooling boost for faster ramping.
- Dry air purge Keeps moisture in the chamber extremely low by purging with -40°C dewpoint air. Compressed air supply required.
- Spare parts kit
- Remote environmentally conditioned air (ECA)



Allows conditioning of remotelylocated equipment that cannot be placed inside the chamber.

Overall performance and available interior space are reduced.

- Water purifying filter for humidity models
- Low humidity control systems (see chart on previous pages for range)
- Humidity water tank supply has a recirculation mode and holds five gallons

Instrumentation Options

- RS-232C computer interface for general purpose applications using serial data communication.
- RS-485 interface for applications requiring full duplex and/or higher speed data transmission.
- GPIB/IEEE-488 digital interface particularly suited for instrument applications, especially LabView.
- Web Controller for remote Ethernet/web access (see next page).
- Product temperature control (see page 5)

• Recorders



- Chino paperless recorders with Ethernet and SD storage
- Honeywell circular-chart
- Chino strip-chart
- Solid state humidity sensor in lieu of wet/dry bulb (humidity models)
- Additional six time signals for controlling external devices
- Emergency-stop button

Performance P-300

Programmer/	Controller Specification
Display	Color touch-screen, 6.5 inch diagonal, 640x480 resolution

Display	Color touch-screen, 6.5 inch diagonal, 640x480 resolution	
	Multilingual display in English, Japanese, Chinese, or Korean	
Communications	Standard: USB external memory port Optional: RS-232, RS-485, GP-IB, Ethernet	
Operating Modes	STOP: chamber off, programmer on PROGRAM: RUN runs selected test profile CONSTANT: runs at set value continually	
Program Capacity	40 programs, 99 steps per program	
Control Method	PID (Proportional. Integral, Derivative) plus WRTC (Window Reference Trajectory Control)	
Programming Capabilities	 Create or copy programs Upload and download programs via USB Copy, edit, insert, and delete steps Two nested loops to repeat steps up to 999 times Selectable end-of-test modes Create pause steps within programs Soak control delays timer until setpoint is reached 	
Additional Functions	 Alarm report lists last 1000 alarms and time occurred Time signal relay control (with naming capability) High/low limit alarm functions Audible alarm with on-screen explanation Selectable restart modes after power failure Automatic start and stop functions Keylock protection and configuration lock-out Service guide and help screens Three settable reminder alarms for PM Integrated running time meter RoHS directive lead-free compliant 	



STO	>		2012-09-13 12:51:29
Operation Mode 001			
Stop Operation	Constant Run		
Stop	Const 1	Const 2	Const 3
	Set Point -20.0℃ OFF	0.0°C	Set Point 0.0°C 0FF
Program Run			
Start	PAUSE	RESUME	NEXT STEP
Program Selection			
SELECT	PGN : 1 PGM-01 STEP: 1		
			CLOSE



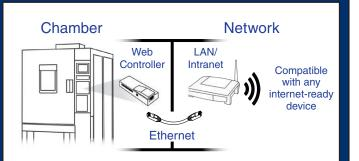
P-300 Remote operation via Ethernet

Ethernet/LAN remote operation is possible via ESPEC's Web Controller. A straight-forward webbrowser interface allows remote monitoring, programming and data logging via your local network. Email notice of alarms is also possible.

NEW: The Web Controller allows direct access to P-300 command protocol, bypassing the web interface. Custom programming and integration with other test equipment are now possible via Ethernet.

Learn more and try a live demonstration:

www.espec.com/wc



The Web Controller is compatible with all USA-built ESPEC models with touch-screen programmer/controllers, except thermal shock.

ESPEC NORTH AMERICA, INC.

www.espec.com • sales@espec.com 4141 Central Parkway, Hudsonville, MI 49426, U.S.A. Tel: 1-616-896-6100

ESPEC EUROPE GmbH

Germany www.espec.de • info@espec.de Tel: 49-89-1893-9630

ESPEC ENVIRONMENTAL EQUIPMENT (SHANGHAI) CO., LTD.

China www.espec.cn Tel :86-21-51036677

ESPEC SOUTH EAST ASIA SDN. BHD.

Malaysia www.espec.com.my Tel: 60-3-8945-1377

ESPEC ENGINEERING (THAILAND) CO. LTD. Thailand Tel: 66-3-810-9533

ESPEC CORP.

www.espec.co.jp/english 3-5-6, Tenjinbashi, Kita-ku, Osaka 530-8550, Japan Tel: 81-6-6358-4741



Not for use with specimens which are explosive or flammable, or which contain such substances. To do so could be hazardous, as this may lead to fire or an explosion.

ENA-EGN-D 380V Edition December 2015